

IN 3D, REAL D 3D AND IMAX 3D APRIL 15



Welcome to the jungle, where man-cub Mowgli lives alongside animals—some friends, some foes. Can you find them all?

Cut out the shapes. Once you've made your own hexaflexagon, keep flipping this magical mathematical shape inside out to reveal hidden pictures.




STEP 1

Cut out the small template, or cut out and join the 3 pieces to make the big one.
Then, fold it down the middle along the red line



STEP 2

With 'G1' facing up, fold forward on each of these red lines in turn



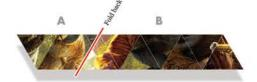
STEP 3

You should end up with shape that looks like this...



STEP 4

With the 'back' facing you, fold along this line, folding side 'A' behind side 'B'








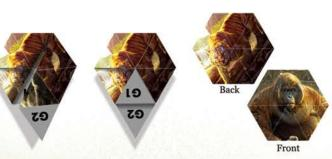
STEP 5

Fold along this line, folding side 'B' over side 'A'

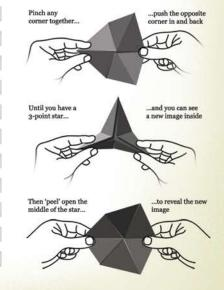


STEP 6

Bring 'G1' out from behind so it sits in front, then fold and stick 'G2' on to 'G1'




HOW TO USE IT-



©2016 DISNEY






BIG TEMPLATE PART 'A'

CAREFULLY CUT OUT ALONG THE DOTTED LINE




Glue part 'A' on top of here



PART 'B'

CAREFULLY CUT OUT ALONG THE DOTTED LINE





BIG TEMPLATE
PART 'C'

CAREFULLY CUT OUT ALONG THE DOTTED LINE





SPOT THE DIFFERENCE

LIFE IN THE JUNGLE CAN CHANGE IN AN INSTANT. ONE DAY YOU'RE AT HOME WITH YOUR WOLF PACK—THE NEXT, YOU'RE ON A WILD ADVENTURE.

CAN YOU FIND THE FIVE THINGS THAT HAVE CHANGED?



